

Expanding Noise Compliance to Environmental Noise

Overview of environmental noise measurements of activities such as fracking, pump stations or wind farms.



Who Am I?

Ken Cox

- Larson Davis BDM
- 35+ years experience at LD
 - Developer, engineering manager, product manager
- Member IEC TC29 for 10+ years



FAQS



Agenda

- 25 minute presentation
- 5 minutes for Q/A
- Is presentation available?
 - Yes



Agenda

- Why measure outdoor noise?
- When to measure?
- What equipment to use?
- What should I measure?
- Class 1 vs Class 2
- Environmental effects



Why Measure Outdoor Noise?



- Compliance
 - Municipal noise regulations
 - Required as part of construction permit or permit to operate
 - Legal settlement
- Good neighbor
 - Effort to prevent complaints and/or litigation
- Determine impact of potential change
 - Normally done by consultants



When to Measure?



- Only when activity occurs?
 - Acceptable for compliance
- Other considerations
 - Noise levels when activity not present
 - Difference in noise levels affects perception
 - Other noise sources



What Equipment to Use?

- Permanent
 - Multi-year monitoring
 - Internet enabled
 - Consider calibration and maintenance
 - Solar or AC powered
 - Typical cost > \$15kUSD









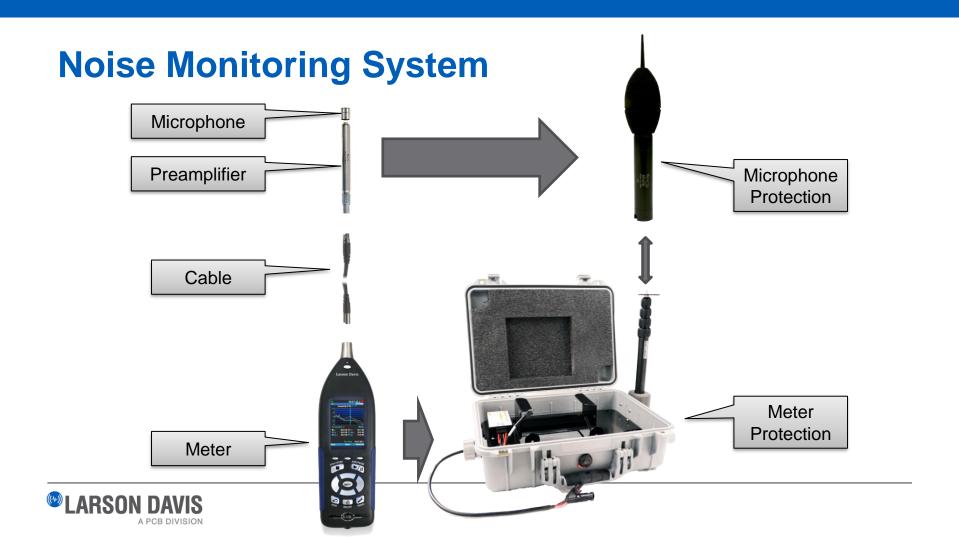
What Equipment to Use?

- Semi-Permanent
 - 1 week to several years monitoring
 - Internet or sneaker net
 - Battery, solar or AC power
 - Typical \$5k to \$15k









What Equipment to Use?

- Portable
 - Up to a few weeks monitoring
 - Typically a SLM on a tripod
 - Sneaker net
 - Battery powered
 - Typical \$2k to \$6k





What Should I Measure?

- Can vary significantly
 - LAeq
 - LN
 - Lmax
 - Max time above
 - ???



Class 1 vs Class 2

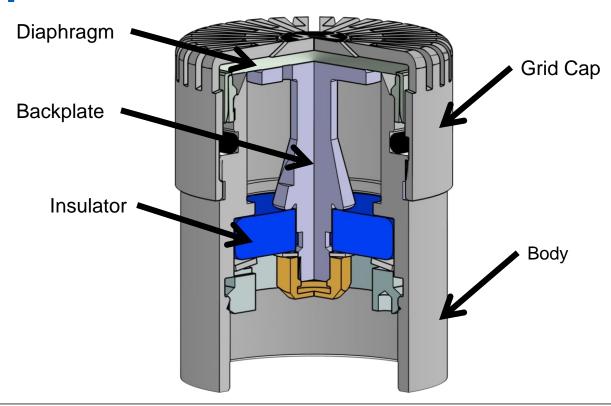
- Class (formerly called Type)
 - ANSI S1.4 and IEC 61672
- Class 1
 - More accurate
 - Commonly better quality
- Class 2
 - Less accurate
 - Unregulated, poor quality



Pattern Approval

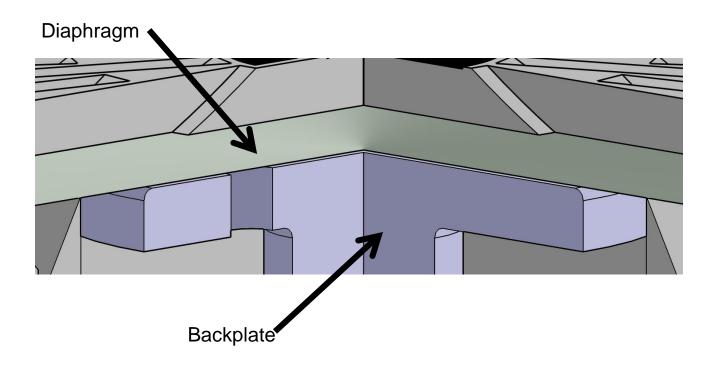


Microphone Elements



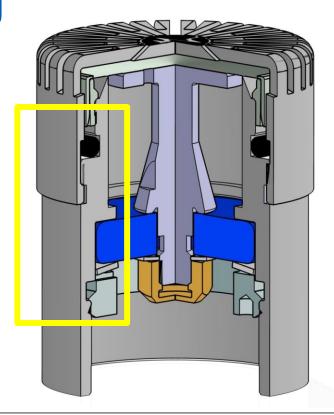


Microphone Gap



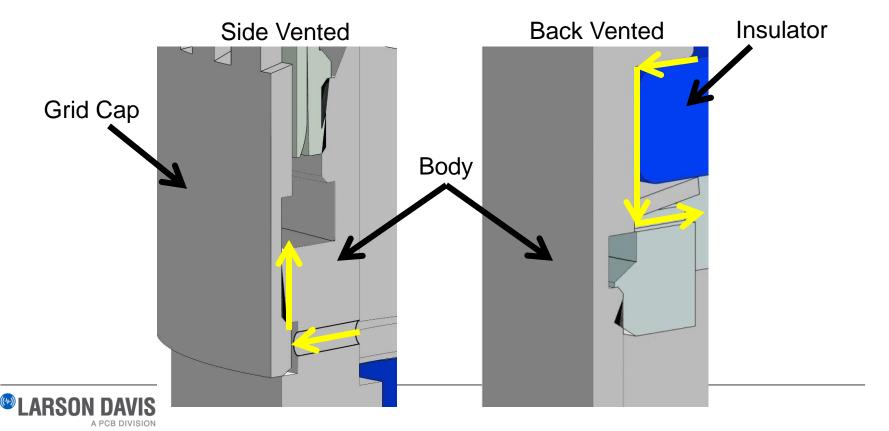


Microphone Venting





Microphone Venting



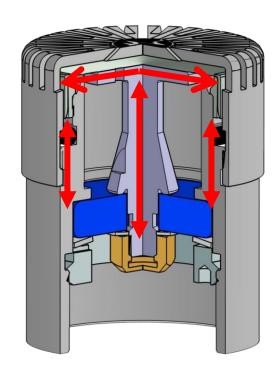
Environmental Effects Temperature

Temperature Coefficient:

In all microphones, sensitivity is proportional to temperature. A microphone should be allowed to acclimate itself for at least 15 minutes at ambient conditions to ensure correct operation.

Temperature Stability:

Long exposure to high temperature will cause the electret to discharge and the diaphragm to loosen. This will cause sensitivity to change *permanently*.





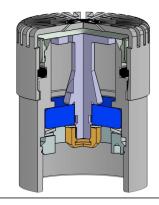
Environmental Effects

Rain & Condensation:

Rain can load the diaphragm so it does not move freely in air.

Condensation can occur behind the diaphragm and change the mechanical impedance = changed sensitivity and frequency response





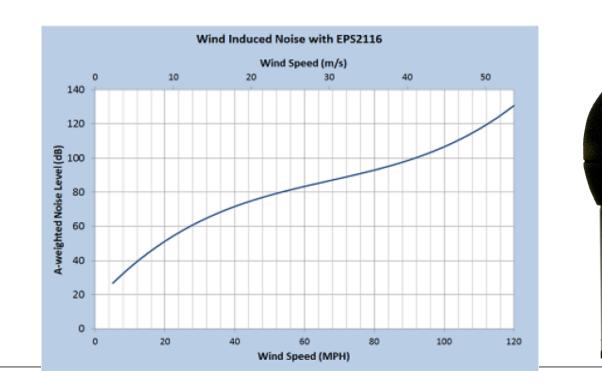


Environmental Effects

Wind:

Typical wind generated noise from an EPS2116

Note: products offering high wind noise rejection typically also affect sound





Noise Monitoring System - Security

Protection against

- Theft
- Vandalism
- Wildlife
- Flood
- Fire
- Power loss



Techniques

- Strong enclosures
- Chains and locks
- Camouflage
- Make look invaluable
- Good location selection



Contact Us

Jeff Simonelli

- Larson Davis Sales
- jsimonelli@pcb.com
- **•** (513) 458-2282

Ken Cox

- Larson Davis BDM
- kcox@pcb.com
- (435) 777-3657



Questions?



